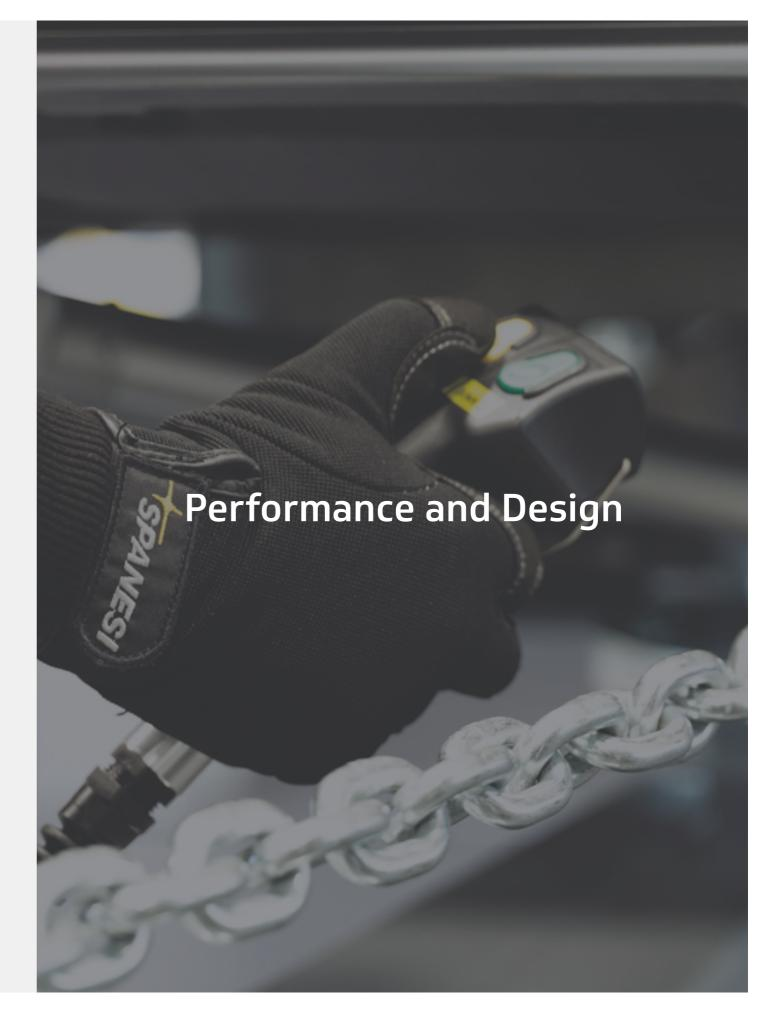
## MINI BENCHES AND LIFTS



INDEX

Minibench
Ponybench BT Plus
Lifts



# MINIBENCH

Smart. Fast. Powerful.



#### **MINIBENCH**

## Small and medium damage

The Minibench is designed to repair small and medium damage with maximum speed and ease.

Sturdy and compact, it occupies very little space inside the bodyshop.

## Lifting and repairing any vehicle

The Minibench can be used for most vehicles, including commercial vehicles, SUVs and 4x4s.

It can be used as a lift or straightening bench, with a 6 ton pull column capable of delivering 360° pulls around the entire vehicle. Incorporating the Touch electronic system for precise structural measurements adds additional speed and accuracy to each repair performed back to the vehicle's OEM specifications.

Given its versatility, it is a bench that is used daily.



#### Lift



#### Repair



## Repair with Touch















## FOCUS POINTS

**Perfect for small and medium damage** 

**COMPACT AND RUGGED**Requires very little spaces

NO HARD EDGES
Rounded corners

Eliminates vehicle damage during loading

**FAST LOADING OF THE VEHICLE**Low profile floor plates
Always attached to the bench

05 \_\_\_\_ MULTIPLE USES Lift

Repair Repair with Touch



## FOCUS POINTS

O6 \_\_\_\_\_
CLAMP ATTACHMENT WITHOUT
USING TROLLEYS
Universal clamps

OEM Specific clamps

**PULLING COLUMN**Safe and automatic bench connections
360° Pulling

360° Pulling Multiple pulling directions Powerful 6 ton capacity

07 \_\_\_\_

08 \_\_\_\_

**TOUCH ACCURACY**For even faster and more

precise repairs
Real time measuring during
pulling process

#### **MINIBENCH**

Front pulling column insertion location

LOAD CAPACITY	2200/2500 kg
LENGTH	1912 mm
LIFTING HEIGHT	1350 mm
MINIMUM HEIGHT	100 mm
PULLING FORCE	6 Ton

#### MINIBENCH DT


Front and back pulling column insertion locations

LOAD CAPACITY	2200/2500 kg
LENGTH	2065 mm
LIFTING HEIGHT	1350 mm
MINIMUM HEIGHT	100 mm
PULLING FORCE	6 Ton

#### **MINIBENCH MAXI PLUS**

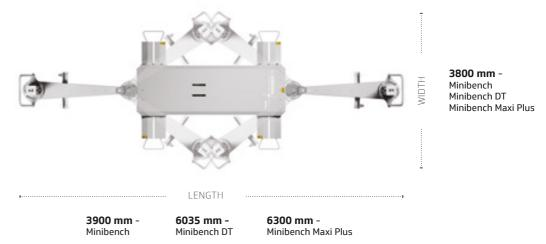
Front and back pulling column insertion locations

LOAD CAPACITY	3500 kg
LENGTH	2327 mm
LIFTING HEIGHT	1600 mm
MINIMUM HEIGHT	108 mm
PULLING FORCE	6 Ton






#### **PULLING COLUMN FOOTPRINT**



15



# STANDARD INCLUDED ITEMS

Minibench Minibench DT Minibench Maxi Plus

#### Pantograph electro-hydraulic lift



#### Control box



Electro-hydraulic unit located away from the bench for easy access.

#### Pulling column



Rugged and tough, for 360° pulling.

#### 4 Sliding side floor plates



Moveable sliding plates to adjust for different length vehicles.

#### 4 Support buffers



For lifting.

#### 4 Universal clamps



For repairing.

## PONYBENCH BT PLUS

## Below floor level

The Ponybench BT Plus is the hidden mini bench that allows you to make the most of the space inside of the bodyshop.

When it's not in use, the Ponybench BT Plus disappears into the floor entirely, allowing the area to be used for vehicles in other phases of the repair process.

## Lifting and repairing small and medium damage

Fast and efficient multi-purpose bench with a capacity of 3000kg, making it suitable for most types of vehicles.

Designed to be used as lift or a bench in order to quickly repair small and medium damage. Incorporate the Touch electronic system to allow increased repair efficiencies and improved accuracy to OEM specifications.




#### Lift



#### Repair




## Repair with Touch


















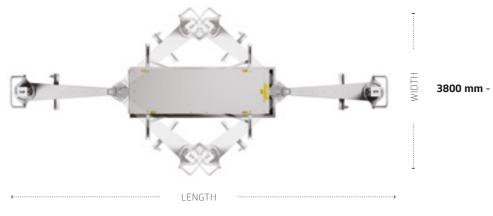
Front and back pulling column insertion locations

LOAD CAPACITY	3500 kg
LENGTH	2210 mm
LIFTING HEIGHT	1450 mm
PULLING FORCE	6 Ton





#### **PULLING COLUMN FOOTPRINT**





STANDARD INCLUDED ITEMS

Ponybench BT Plus

#### Pantograph electro-hydraulic lift



Control box



Electro-hydraulic unit located away from the bench for easy access.

#### Pulling column



Rugged and tough, for 360° pulling.

#### Automatic bench arms



Automatic opening and closing.

#### 4 Support buffers



For lifting.

#### Kit of Universal / Adjustable Clamps



For repairing.

## **MINI ECO**

Pneumo-hydraulic lift with:

- Pneumatic pump;
- Pneumatic arms;
- Adjustable support buffers;
- ATEX available (only for 2800 kg version).

LOAD CAPACITY	2200/2800 kg
LENGTH	1650 mm
WIDTH	700 mm
MINIMUM HEIGHT	110 mm
LIFTING HEIGHT	1250 mm



## PONYBENCH BE PLUS

Electro-hydraulic lift with:

- Control Box;
- Pneumatic arms;
- Support buffers.

LOAD CAPACITY	3500 kg
LENGTH	2210 mm
WIDTH	700 mm
LIFTING HEIGHT	1450 mm



## PONYBENCH BE 15

Electro-hydraulic lift with:

- Control Box;
- Pneumatic arms;
- Adjustable support buffers.

LOAD CAPACITY	3000 kg
LENGTH	1670 mm
WIDTH	700 mm
LIFTING HEIGHT	970 mm



## PONYBENCH PR PLUS

Electro-hydraulic lift with:

- Control Box;
- Wheel-lifting platforms.

LOAD CAPACITY	3500 kg
LENGTH	3500 mm
WIDTH	1900 mm
LIFTING HEIGHT	1400 mm





#### Spanesi S.p.A.

Via Praarie 56/II - 35010 Cavino di San Giorgio delle Pertiche (PD) Tel. +39 049 933 32 11 e-mail: info@spanesi.it